

# DEPARTMENT OF THE NAVY FY 2008 PRESIDENT'S BUDGET

YOUR NAVY AND MARINE CORPS – FIGHTING THE LONG WAR...
AND PREPARING FOR FUTURE CHALLENGES

5 February 2007

Rear Admiral Stan Bozin Director, Office of Budget

# YOUR NAVY AND MARINE CORPS – FIGHTING THE LONG WAR... AND PREPARING FOR FUTURE CHALLENGES

National security dependent upon a strong Navy and Marine Corps

#### Sustain Readiness

- Readiness indicators are high
- Re-enlistments / manning High / on track
- Fighting the enemy in GWOT at sea, in the air and on the ground

Maintain readiness levels and look to the future as an integral component of the Joint force envisioned in the 2005 QDR

- Builds the fleet for the future
- Modernizes aviation forces
- Invests in technology
- Develop 21<sup>st</sup> century leaders
- Improves the quality of life for our Sailors, Marines, and our families

### Supports the Long War on Terror

- Right-size and shape our Navy and Marine Corps
- MARSOC
- Naval Expeditionary Combat Command (NECC) / Riverine
- Counter IED
- Ballistic Missile Defense
- Global engagement hospital ships, "1,000 Ship Navy", and Regional War on Terrorism (RWOT)

### Department of the Navy Presence

### Navy

- 344,093 active strength
- 5,269 activated reservists
- 111 ships underway (40% of total)
- 93 ships deployed (34% of total)
  - STENNIS CSG Pacific Ocean
  - REAGAN CSG Pacific Ocean
  - EISENHOWER CSG North Arabian Sea
  - BATAAN ESG Horn of Africa
  - BOXER ESG Arabian Gulf
- 41,998 underway on deployment
- 12,500 Sailors on the ground in CENTCOM
  - •4,000 deployed in active duty units

• 8,500 active/reserve in augmented status (IA)



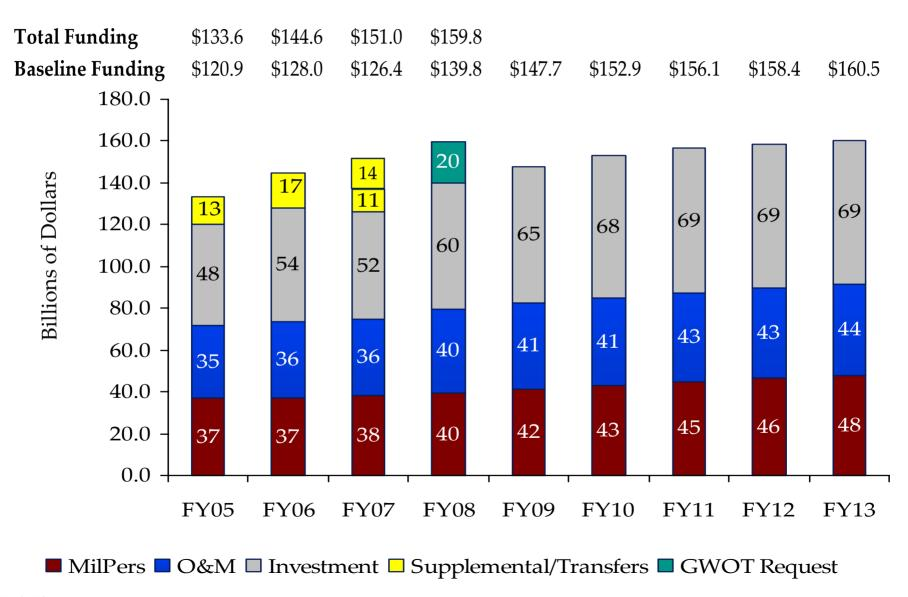


**Marine Corps** 

- 179,695 active strength
- 5,493 activated reservists
- II MEF (Camp Lejeune) is executing the spring rotation
- 33,455 on deployment
  - 28,128 deployed in CENTCOM
    - 2,088 reservists

Navy-Marine Corps Team Forward deployed and ready

### Department of the Navy Budget Trends



### FY 2008 Budget Breakdown

<u>MilPers: \$39.4B</u>	1 6
Basic Pays	\$16.0B
Retired Pay Accrual	\$5.8B
Housing Allowance	\$5.6B
Health Accrual	\$3.4B
Reserve Personnel	\$2.4B
Allowances	\$2.2B
Subsistence	\$1. <mark>5B</mark>
Other (PCS, Death Gratuities, etc.)	\$1.3B
Special Pays	\$1.2B
Navy Strength 328,400	

Marine Corps 180,000

\$	
FY08:	١
\$139.8B	/

MILCON:	\$3.6B
MILCON	\$2,163M
BRAC	\$734M
Family Housing	\$669M
QOL Housing Ir	nitiatives

Procurement: \$39	<u>.8B</u>
Ships	\$14.7B
Aircraft	\$12.7B
Other Procurement	\$5.5B
Weapons Procurement	\$3.1B
Marine Corps Procurement	\$3.8B
	,

Transforming Investment

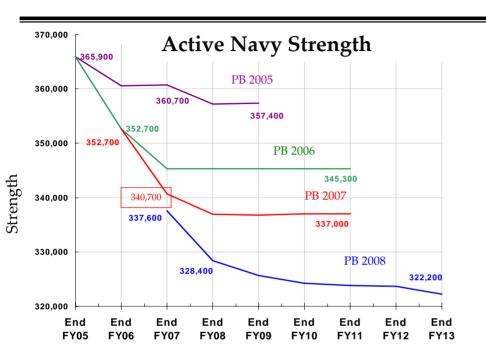
<u>R&amp;D:</u> \$17.1B					
JSF (F-35)	\$1,707M				
S&T	\$1,667M				
MMA (P-8A)	\$880M				
JTRS	\$854M				
E-2D AHE	\$809M				
MUOS	\$736M				
DDG-1000	\$622M				
CH-53K	\$417M				
EFV	\$288M				
EA-18	\$273M				
VH-71	\$271M				
158 R&D Efforts	\$8,552M				
Acquisition Maturation					

### O&M: \$40.0B

Ship Ops	\$9.6B
Aviation Ops	\$6.4B
Base Support	\$5.7B
Marine Corps O&M	\$5.0B
Combat/Weapons Support	\$4.7B
Service Wide Support	\$4.0B
Training and Education	\$2.1B
Reserve O&M	\$1.4B

Rotational deployed presence

### Military Personnel and End Strength



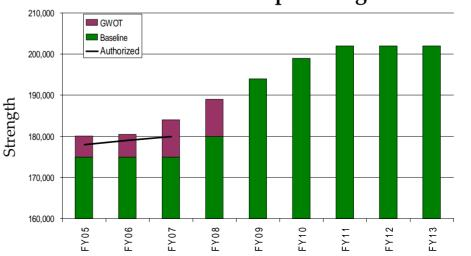
#### **Transforming the Force**

- Improved training & development processes
- Decommission older manpower intensive platforms
- Increased technology
- More efficient infrastructure manning
- Active/Reserve integration
- Military to civilian conversions

#### Properly Priced and Sized for the Future

- Increase the warfighting force
  - 202K by 2011
  - Continuing military to civilian conversion
    - Enhance irregular capabilities to fight the long war
    - Fill high demand low-density skill sets
    - Provide 3 balanced MEFS
- 9K overstrength funded outside baseline
  - Meets short-term GWOT requirements
  - Improve turnaround ratio
  - Reduce stress on individual Marine and family

### **Active Marine Corps Strength**



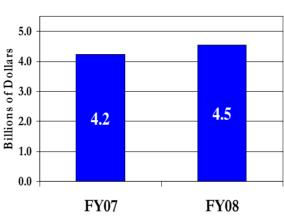
### Grow the Force

- Marine Corps strength will increase to 202,000 by 2011
- Growth will allow us to:
  - Enhance irregular warfare capabilities to fight the long war
  - Fill high-demand low-density skill sets
  - Provide 3 balanced Marine Expeditionary Force (MEF)
    - Produce an increased additional capability
    - Contribute to an increased deployment turnaround time (dwell ratio)
    - Relieve the operational tempo stress on Marines and families
- \$4.3 billion requested in FY 2008 baseline:
  - 5,000 additional Marines and associated pay, allowances, & special pays
  - 922 Navy manpower embedded within the Marine Corps units
  - Military construction and base operating support for permanent barracks and operations centers
  - Procurement of additional H-1 aircraft and equipment for increased aviation support
  - Training and exercise funding for additional troops
  - Equipment and ammunition required to bring units to full operational capability
  - Increased recruiting and advertising
- FY 2007 Supplemental and FY 2008 GWOT request has funding for 9,000 additional Marines and related equipment

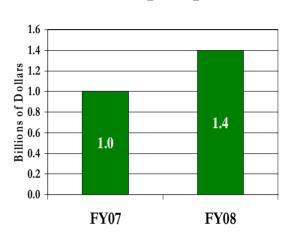
### Readiness



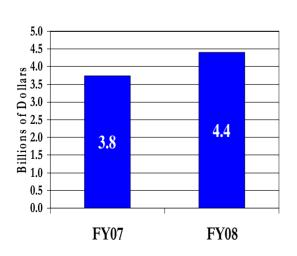
### **Flying Hour Operations**



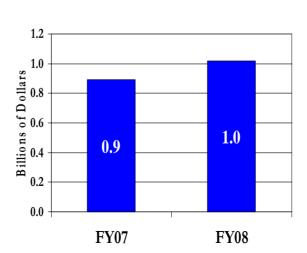
### **Marine Corps Operations**



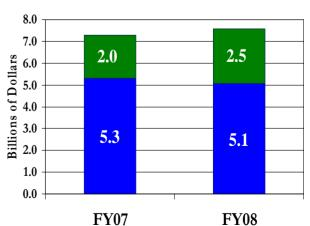
**Ship Depot Maintenance** 



Aircraft Depot Maintenance



**Base Support** 



### Shipbuilding Quantities

<u>FY07</u>	<u>FY08</u>	<u>FY09</u>	<u>FY10</u>	FY11	<u>FY12</u>	<u>FY13</u>	<u>FY08-13</u>
0	1	0	0	0	1	0	2
1	1	1	1	1	2	2	8
2	0	1	1	1	1	1	5
0	0	0	0	1	0	1	2
2	3	6	6	6	6	5	32
0	1	0	0	0	0	0	1
1	0	0	1 0	0	0	0	0
1	1	1	1////////	1	0	0	4
0	0	0	8 1	10	0	1	2
0.4	0	0	1	1	- 1	0	3
0	0 /	1-	0	1	0	1	3
0	0	0	0	0	4.1	0	1
0	0	0	0	0	04	1	1
0	0	1	1	1	0	0	3
7	7	11	12	14 13	12	12	67
0	0	0	1 0	3 1	0	3	4
1	1	1	1	1	1	1	6
0	0	0	1	0	0	1	2
	0 1 2 0 2 0 1 1 1 0 0 0 0 0 7	0 1 1 1 2 0 0 0 0 0 0 0 0 0 0 0 0 0 0 0	0       1       0         1       1       1         2       0       1         0       0       0         2       3       6         0       1       0         1       0       0         1       1       1         0       0       0         0       0       0         0       0       0         0       0       0         0       0       0         0       0       0         1       1       1         1       1       1	0         1         0         0           1         1         1         1           2         0         1         1           0         0         0         0           2         3         6         6           0         1         0         0           1         0         0         1           0         0         0         0           1         0         0         0           0         0         0         0           0         0         0         0           0         0         0         0           0         0         0         0           0         0         0         0           0         0         0         0           0         0         0         0           0         0         0         0           0         0         0         0           0         0         0         0           0         0         0         0           0         0         0         0           0         0	0         1         0         0         0           1         1         1         1         1           2         0         1         1         1           0         0         0         0         1           2         3         6         6         6         6           0         1         0         0         0         0           1         0         0         0         0         0           1         1         1         1         1         1           0         0         0         0         0         0         0           0	0         1         0         0         0         1           1         1         1         1         1         2           2         0         1         1         1         1         1           0         0         0         0         1         0	0         1         0         0         0         1         0           1         1         1         1         1         2         2           2         0         1         1         1         1         1         1           0         0         0         0         0         1         0         0         0         0         0         0         0         0         0         0         1         0         0         0         1         0         0         0         0         0         0         0         0         0         0         0         0         0         0

### Aviation Quantities

73.00 0.000	FY07	FY08	FY09	FY10	FY11	FY12	FY13	FY08-13
JSF	0	8 6	32 8	36 18	23 19	40	42	133
F/A-18E/F	30 34	24	20	<b>2</b> 2 <b>2</b> 4	14 19	21	0	108
EA-18G	12 8	18	22	20 18	10 8	2	0	68
MV-22B	14 13	19 21	31 30	35 30	37_30	30	30	171
AH-1Z/UH-1Y	18 8	19 20	<b>23 25</b>	23 28	23 28	24	24	149
MH-60S	18	20 18	26 18	26 18	26 18	18	18	108
MH-60R	25	25 27	31	32 28	21 28	25	27	166
E-2C	2 1	0	0	0	0	0	0	0
E-2D AHE	0	4 3	4 3	4 3	4	4	4	21
CH-53K (HLR)	0	0	0	0	0	0	61	6
P-8A (MMA)	0	0	0	6	8	10	13	37
C-40A	0	0	5 1	1 0	1	1	1	4
T-45C	12	-0	0	0	0	0	0	0
T-6A/B(JPATS)	21 20	48 44	48 44	48 44	48 43	43	22	240
KC-130J	2	4	0 2	0 2	8 2	2	2	14
VH-71	0	3 0	4	3	4	4	4	19
BAMS UAS	0	0	0	0	4	4	4	12
MQ-8B (VTUAV)	4	1 3	11 5	11 6	10 6	9	10	39
F-5E	5	0	0	0	0	0	0	0
TOTAL	165 151	199 188	257 213	267 228	253 222	237	207	1,295

Funded in RDTEN

Final - Feb 05 2007

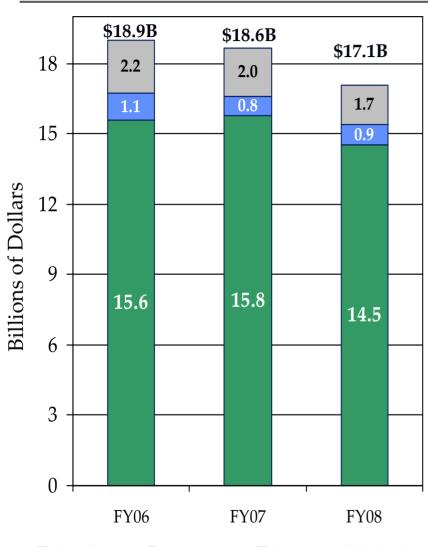
### Missiles and Munitions

<b>Quantity Procured</b>	FY07	FY08	FY09	FY10	FY11	FY12	FY13	FY08-13
TACTOM	355	394	265	_257	281	278	266	1,741
JSOW	390	421	504	521	541	530	552	3,069
JDAM	3,400	1,145	850	850	50 <mark>0</mark>	*		3,345
Trident II	-	12	24	24	24	24		108
AMRAAM	128	79	97	99	90	91	94	550
AIM-9X	174	184	205	202	200	220	221	1,232
Standard Missile	75	75	80	90	105	142	150	642
RAM	90	90	90	90	90	90	90	540
ESSM	100	85	86	88	No.	ALCOHOL: NAME OF PERSONS		259
Lightweight Torpedoes	133	133	280	297	252	271	257	1,490
Heavyweight Torpedoes	103	84	84	84	84	84	84	504

### Department of the Navy Ground Equipment

		FY07	FY08	FY09	FY10	FY11	FY12	FY13	FY08-13
HMMWV		914	99	78	1962		-100	PL - 4	177
JLTV		-	iz.	61	465	789	1,030	1,032	3,377
EFV		-	3		15	36	48	51	150
LW155	38	34	47		N.	THE STATE OF THE S	ALL THE	10.10	47
LAV-P				113	22	54	73	78	340
HIMARS		6							

### R&D Investment



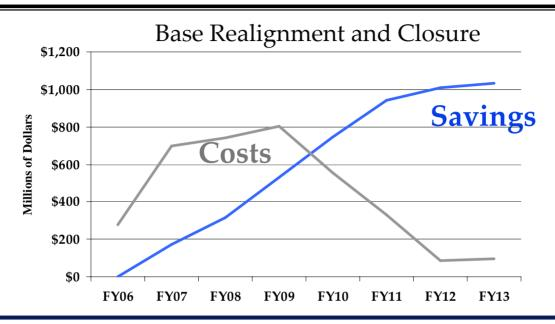
■ Development ■ Management ■ Science and Technology

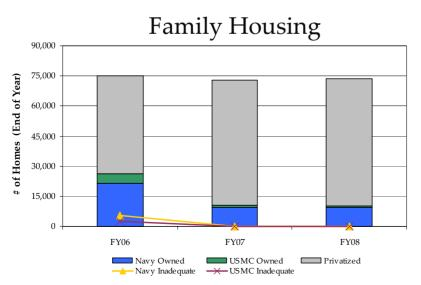
Note: Baseline Funding. Does not include Title IX, FY 2007 Supplemental, or FY 2008 GWOT request.

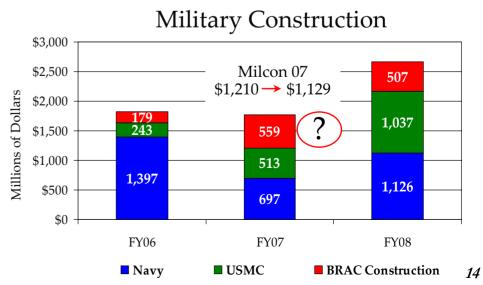
Critical	Aviatio	n Programs
•		

Major Systems: (\$M)	<u>FY06</u>	<u>FY07</u>	<u>FY08</u>
Joint Strike Fighter (F-35)	2,187	2,164	1,707
MMA (P-8A)	927	1,127	880
VH-71	898	630	271
E-2D AHE	598	496	809
MV-22B	192	267	118
EA-18G	380	372	273
CH-53K	252	350	417
UAV	115	145	167
DDG-1000	1,052	808	503
LCS	584	329	218
Virginia Class SSN	169	201	224
MPF Family	58	86	68
CVN 21	301	308	232
C4I	1,026	1,793	1,824
JTRS	162	795	854
EFV	244	342	288

### Military Construction, BRAC, & Family Housing







# FY 2007 Supplemental and FY 2008 GWOT Request - Providing Capabilities for the Long War -

- Continue addressing incremental operating costs
  - Includes plus-up

- Enhance Force Protection
- Accelerate new capabilities
- Growing more ground forces
- Continue addressing Marine Corps Reset, begin addressing Navy Reset

### **Ongoing Operations**

- Flying hours
- Steaming days
- Plus-up
- Personnel support / transportation
- Construction Battalions
- MRAP Vehicles
- Reconstruction teams
- Harbor security boats
- Physical security equipment

### First Phase of Growing the Force

- Established to meet SECDEF rotation policy
- Regimental Combat Teams (RCTs)
  - 3 Battalions (BN)
  - Enablers
  - Headquarters
- Weapons/armor
- Vehicles
- Facilities for increased force

#### **Reset**

- Naval Aviation
  - KC-130; V-22; H-1
  - EA-18G
  - MH-60S; F/A-18
- SEABEE equipment
  - MRAP Vehicles
  - Construction equipment
- Marine Equipment
  - C2 equipment
- Bombs, missiles and counter-measures
- Depot Maintenance
  - Aviation/Ship
  - Ground equipment

### Accelerate Capabilities

- NECC
  - EOD, Seabee, Riverine capability
  - Expeditionary Security Force
  - Expeditionary Logistics
- Distributed Operations Equipment
- Horn of Africa
  - Long GWOT infrastructure

15

### Full FY 2007 Supplemental

### MilPers: \$2.5B

End Strength / Pays \$1,869M
Change of Station \$88M
Casualty/Disability \$228M
Mobilization Training \$88M
Recruiting/Retention \$210M

Marine Corps + 9,000 End Strength

### Procurement: \$10.0B

Marine Corps Procurement \$6.7B
Aircraft \$1.6B
Other Procurement \$1.2B
Weapons Procurement \$0.3B

Reset the Force

### O&M: \$11.1B

Marine Corps O&M	\$4.1B
Combat/Weapons Support	\$1.7B
Aviation Ops	\$1.9B
Ship Ops	\$1.5B
Service Wide Support	\$1.0B
Base Support	\$0.6B
Training and Education	\$0.1B
Reserve O&M	\$0.2B

Rotational deployed presence

# FY 2007 \$24.7B

### MILCON: \$0.4B

MILCON \$413M

Supporting CJTF HOA and Guantanamo

### R&D: \$0.7B

Classified Programs \$215M USMC Ground Development \$175M

Aviation Development \$134M Other \$84M

**Technology Investment** 

### FY 2007 Supplemental Request

### MilPers: \$2.2B

End Strength / Pays \$1,741M
Change of Station \$88M
Casualty/Disability \$60M
Mobilization Training \$73M
Recruiting/Retention \$210M

Marine Corps + 9,000 End Strength

### Procurement: \$4.1B

Marine Corps Procurement \$1.8B
Aircraft \$1.1B
Other Procurement \$0.9B
Weapons Procurement \$0.2B

Reset the Force

### O&M: \$6.7B

Marine Corps O&M	\$1.4B
Combat/Weapons Support	\$1.4B
Aviation Ops	\$1.4B
Ship Ops	\$1.0B
Service Wide Support	\$0.8B
Base Support	\$0.5B
Training and Education	\$0.1B
Reserve O&M	\$0.1B

Rotational deployed presence

FY 2007 \$13.8B

MILCON: \$0.4B

Supporting CJTF HOA and Guantanamo

R&D: \$0.5B

Classified Programs \$215M USMC Ground Development \$175M

Aviation Development \$8M Other \$7M

ther \$7M

Technology Investment

### FY 2008 GWOT Request

### MilPers: \$2.4B

End Strength / Pays \$1,805M
Change of Station \$89M
Casualty/Disability \$196M
Mobilization Training \$85M
Recruiting/Retention \$210M

Marine Corps + 9,000 End Strength

Procurement: \$7.3B

Marine Corps Procurement \$2.5.B

Aircraft \$3.1B

Other Procurement \$0.8B

Weapons Procurement \$0.9B

Reset the Force

### O&M: \$9.6B

Marine Corps O&M	\$4.0B
Combat/Weapons Support	\$2.0B
Aviation Ops	\$1.2B
Ship Ops	\$0.9B
Service Wide Support	\$0.6B
Base Support	\$0.6B
Training and Education	\$0.1B
Reserve O&M	\$0.2B

Rotational deployed presence

MILCON: \$0.2B
MILCON \$157M

Supporting "Grow the Force"

FY 2008

\$20.0B

R&D: \$0.6B

Classified Programs \$240M
USMC Ground Development
\$280M
Aviation Development \$84M
Other \$52M

### GWOT Funded – Major Acquisition Quantities

	FY 2007	FY 2007	FY 2008
	Title IX	Supplemental	GWOT
Navy and Marine Corps Aircraft			
MV-22B	1	-	2
EA-18G	-	6	-
F/A-18E/F	-	-	12
AH-1Z/UH-1Y	3	-	6
MH-60S	-	-	3
MH-60R	-	-	6
KC-130J	1	-	7
Marine Corps Ground Equipment	ţ		
HMMWV	3,320	386	273
LW155	-	-	12
MRAP	805	244	2
HIMARS	10	-	-
Navy Ground Equipment			
MRAP	-	176	255
HMMWV	540	273	254

# Your Navy and Marine Corps – Fighting the Long War ... and Preparing for Future Challenges



Since the early days of the republic, Americans have relied on a strong Navy and Marine Corps team to defend them against their enemies. Nothing can play so decisive a role as well-trained, highly motivated Sailors and Marines who believe in their mission."

Secretary of the Navy Donald Winter